

nmma.org

ECONOMIC SIGNIFICANCE OF RECREATIONAL BOATING IN

SOUTH CAROLINA



TOTAL ANNUAL **ECONOMIC IMPACT**

\$326.2 MILLION

POWER BOATS

83%

CONGRESSIONAL DISTRICT 4

Number of Recreational Boats*

33,381

Recreational Boating Industry Businesses

36

Total Jobs


2,568

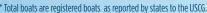
Annual Recreational Boating-Related Spending

\$301.2 MILLION

RECREATIONAL BOATS IN SC-4

TOTAL BOATS*	> 33,381
REGISTERED BOATS	33,381
Power boats	27,692
PWCs	4,538
Sailboats	571
Other Boats	580
HOUSEHOLDS PER BOAT	7.8









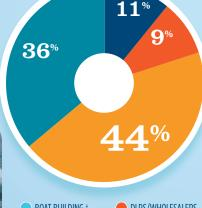




RECREATIONAL BOATING **CREATES JOBS IN SC-4**

TOTAL BOATING JOBS	325
Boat Building	-
Motor / Engine Mfgr.	118
Accessory / Supplies Mfgr.	144
Dealers / Wholesalers	27
Boat Services	36





DLRS/WHOLESALERS BOAT BUILDING † BOAT SERVICES MOTOR/ENG. MFGR. ACC./SUPPLIES MFGR. † 0%

RECREATIONAL BOATING-RELATED **BUSINESSES IN SC-4 TOTAL BUSINESSES** 36 33% **Boat Building** Motor / Engine Mfgr. 2 Accessory / Supplies Mfgr. 13 Dealers / Wholesalers 9 **Boat Services** 12



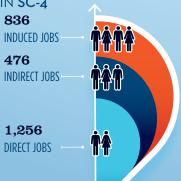
- BOAT BUILDING † MOTOR/ENG. MFGR.
- DIRS/WHOLESALERS BOAT SERVICES
- ACC./SUPPLIES MFGR.

† 0%

ESTIMATED JOBS IMPACT OF RECREATIONAL BOATING-RELATED SPENDING IN SC-4

EST. TOTAL JOBS	2,568
EST. TOTAL LABOR INCOME	\$106.3
Est. Direct Income	\$43.0
Est. Indirect Income	\$26.7
Est. Induced Income	\$36.6
	· ·





RECREATIONAL BOATING **INDUSTRY SALES IN SC-4**

	MILLIONS
Boat Building	\$0.0
Motor / Engine Mfgr.	\$69.4
Accessory / Supplies Mfgr.	\$35.4
TOTAL MFGR. SALES	\$104.8
Dealers / Wholesalers	\$14.0
Boat Services	\$11.4
TOTAL RETAIL & SERVICES SALES > \$25.4	
BOAT BUILDING DLRS/WHOLI	ESALERS

- MOTOR/ENG. MFGR. BOAT SERVICES
- ACC./SUPPLIES MFGR.

